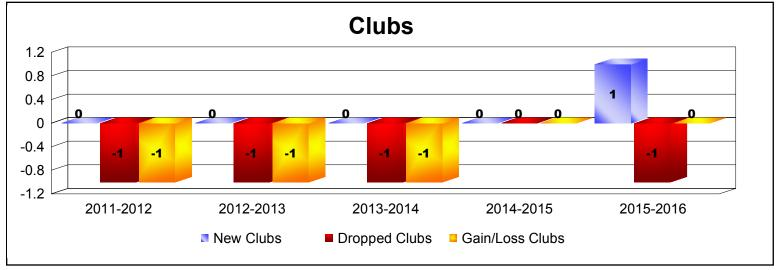
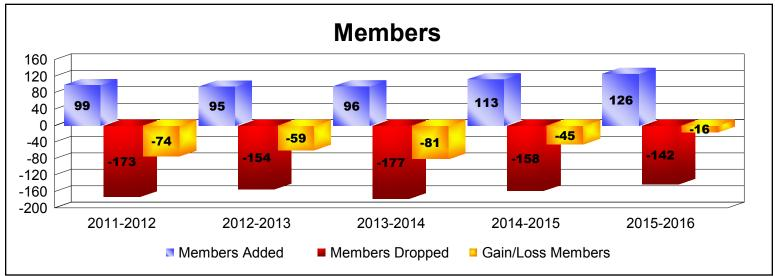
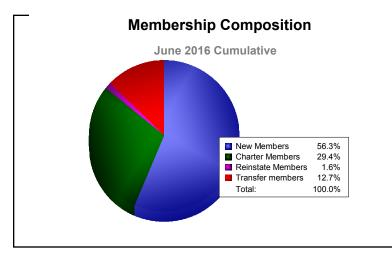
District 14 T

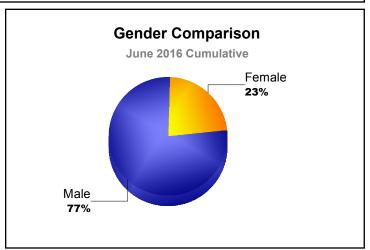
As of June 2016 Cumulative

Year	New Clubs	Dropped Clubs	Gain/ Loss Clubs	New Members	Charter Members	Reinstate Members	Transfer Members	Total Member Added	Total Members Dropped	Gain/ Loss Members
2011-2012	0	-1	-1	86	0	8	5	99	-173	-74
2012-2013	0	-1	-1	83	0	3	9	95	-154	-59
2013-2014	0	-1	-1	89	0	6	1	96	-177	-81
2014-2015	0	0	0	98	2	4	9	113	-158	-45
2015-2016	1	-1	0	71	37	2	16	126	-142	-16
Average	0	-1	-1	85	8	5	8	106	-161	-55









MBR0065 Page 1 of 1 9/15/2016 10:41:22AM